



FOS, FOSBN, FOC Series Single Cartridge Housings for Liquids

Our proven single shell design has been a standard in the industry for over 30 years. Available in 304L or 316L Stainless Steel, Brass Nickel Plated Head with a 304L Body or Cast Iron Head with a Steel Body, the FO series is perfect for almost any application. The maximum design working pressure is 250psi @ 275°F. The FO series is available in a wide range of connection sizes to fit your application as well as a wide variety of gasket options that make this housing compatible with almost any fluid. The standard gasket material is Buna-N. Please refer to our ordering guide for a complete list of options or contact one of our technical specialists for help.

Features

- Designed for industrial and commercial filtration needs
- Heavy duty construction for durability
- Offered in a wide variety of materials
- Simple bolt-n-nut design for quick cartridge change outs
- In line fittings for easy installation
- Knife edge seal at both cartridge ends to eliminate by-pass
- Housings accept double-open-end cartridges

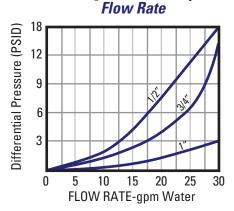
Housing Pressure Drop vs.

• Complete selection of pipe fittings: flanged, sanitary and BSP available



Precision machined

Machined gasket groove providing a positive seal



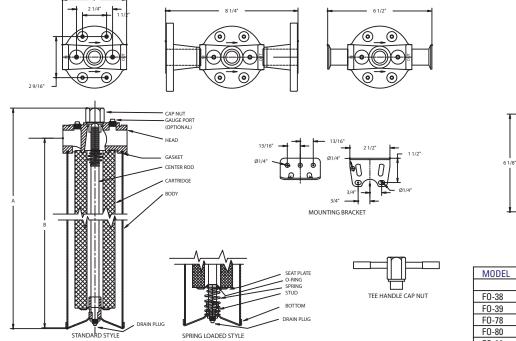
Standard Design Specifications

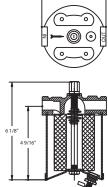
Model	Qty. (Length) of Cartridges	Flow Rate GPM*	Drain	Max Ctg Diameter	Approx. Ship Weight	Box Size
FO-38	1 (3 3/4")	1.75	1/4" NPT	2 3/4" OD	4 lbs	4x5x16
FO-39	1 (4 7/8")	3.5	1/8" NPT	2 3/4" OD	5 lbs	4x5x16
FO-78	1 (9 3/4")	7	1/8" NPT	2 3/4" OD	7 lbs	4x5x16
FO-80	1 (20")	14	1/8" NPT	2 3/4" OD	10 lbs	4x5x25
FO-90	1 (30")	21	1/8" NPT	2 3/4" OD	12 lbs	4x5x34

*Based on 7gpm per 10" length with a 25 micron wound cartridge at 2PSID clean and a viscosity of 1 cps.

Flow rates are guide lines only. Actual flow rates are based on fluid, viscosity, cartridge type, micron ratings and other factors.

Dimensions





FOC-38 SERIES ONLY

MODEL	Standard		Spring Loaded	
	DIM A	DIM B	DIM A	DIM B
F0-38	7 11/16"	5 3/4"	N/A	N/A
FO-39	8 7/8″	6 15/16"	9 1/2"	7 9/16"
F0-78	13 3/4"	11 13/16"	14 3/8"	12 7/16"
FO-80	23 7/8″	21 15/16"	24 1/2"	22 9/16"
FO-90	33 7/8"	31 15/16"	34 1/2"	32 9/16"

ORDERING GUIDE

FO	S -	- 78	6	- 316	- TH -	· E
Model	Material	Cartridge Length	Pipe Size FNPT	Optional Material	Options	Gasket
FO	S 304L Stainless Steel with stainless steel drain plug	38 = 3 3/4" 39 = 4 7/8" 78 = 9 3/4" 80 = 20" 90 = 30"	4 = 1/2" 6 = 3/4" 8 = 1"	Blank = 304L 316 = 316L	Blank = None BSP = BSP thread 1F = 1" Flange 1TC = 1" Ferrules *Vent = Vent Screw *GP4 = 1/4" gauge port *GP8 = 1/8" gauge port BR = Bracket Kit DSG = Variable Seal (spring loaded) TH = Tee Handle 10 = 10"Cartridge Length 195 = 19 1/2" Cartridge Length 294 = 29 1/4" Cartridge Length	Blank = Buna E = EPR S = Silicone V = Viton T = Teflon N = Neoprene VELL = Vellumoid
FO	SBN Brass nickel-plated head 304L stainless steel sump with brass petcock drain	38 = 3 3/4" 39 = 4 7/8" 78 = 9 3/4" 80 = 20" 90 = 30"	4 = 1/2" 6 = 3/4" 8 = 1"	Blank = None	Blank = None BSP = BSP thread *Vent = Vent Screw *GP4 = 1/4" gauge port *GP8 = 1/8" gauge port BR = Bracket Kit DSG = Variable Seal (spring loaded) TH = Tee Handle 10 = 10"Cartridge Length 195 = 19 1/2" Cartridge Length 294 = 29 1/4" Cartridge Length	Blank = Buna E = EPR S = Silicone V = Viton T = Teflon N = Neoprene VELL = Vellumoid
FO	C Cast iron head steel sump wth brass petcock drain	138 = 3 3/4" 39 = 4 7/8" 78 = 9 3/4" 80 = 20" 90 = 30"	#2 = 1/4" #3 = 3/8" # = 1/2" 6 = 3/4" 8 = 1"	Blank = None	Blank = None BSP = BSP thread *Vent = Vent Screw *GP4 = 1/4" gauge port *GP8 = 1/8" gauge port BR = Bracket Kit DSG = Variable Seal (spring loaded) TH = Tee Handle 10 = 10"Cartridge Length 195 = 19 1/2" Cartridge Length 294 = 29 1/4" Cartridge Length *When ordering vents or gauge port	Blank = Buna E = EPR S = Silicone V = Viton T = Teflon N = Neoprene VELL = Vellumoid



tel: 800.543.5843 fax: 860.667.6549 e-mail: info@shelco.com www.shelco.com *When ordering vents or gauge ports you must specify location: I = Inlet; 0 = Oulet; I/O = Inlet and Outlet. Example: GP4I or GP4I/O †1/4" and 3/8" available only on the FOC-38 Series ‡125 PSI maximum pressure rating

SHELCO FILTERS

697 Cedar Street . Newington, CT 06111 . USA

MicroVantage™, MicroSentry™, ShelcoFilters®, and the Shelco Filters logo are registered trademarks of the Tinny Corporation Shelco Filters is a division of the Tinny Corporation.